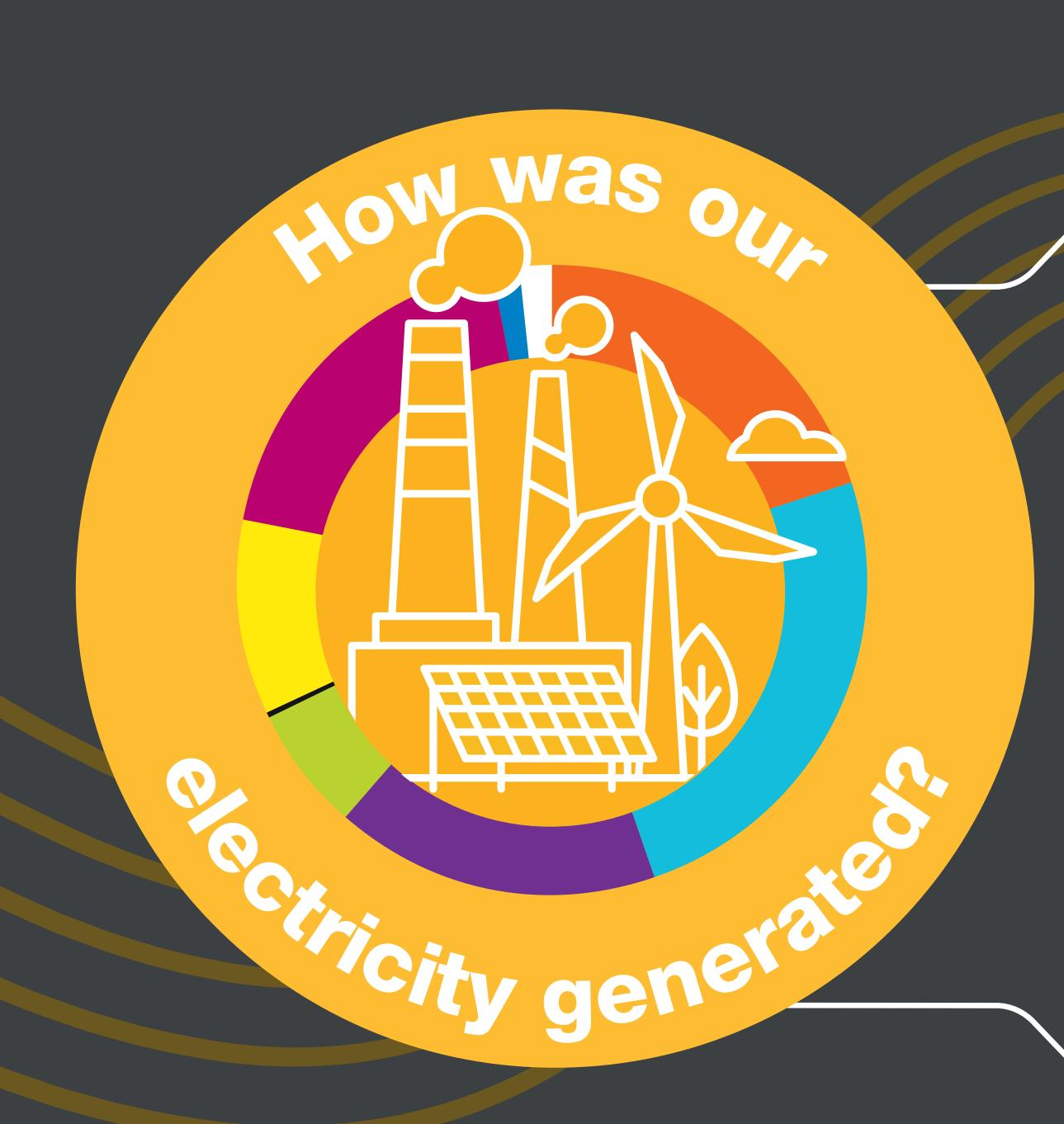

Britain's Electricity Explained: June 2024

ESO



- Gas 20%
- Wind 24.9%
- Nuclear 16.6%
- Biomass 6.4%
- Coal0.1%
- Solar 10.1%
- Imports 19%
- Hydro 1.4%
- Storage 1.4%

Zero carbon



52% of electricity came from zero carbon sources85% peak zero carbon share

Carbon intensity



99 gCO₂/kWh average



Greenest time of the month 12:30pm on 4 June

Coal




0.1% use this month

This time 5 years ago coal usage was 0.3%

449 consecutive coal free hours

Imports & exports



Energy in4191GWh



Energy out 946

Demand





19TWh run through network (that's 19 billion washing machine cycles). Peak demand time was 4:30pm on 13 June.

View in real-time



To view our data in real-time, please download the ESO app for Apple or Android. Or visit carbonintensity.org.uk