
Britain's Electricity Explained: May 2024

ESO



- Gas 25%
- Wind 18.9%
- Nuclear 17%
- Biomass 7.2%
- Coal 0.4%
- Solar 8%
- Imports 18.6%
- Hydro 1.4%
- Storage 1.2%

Zero carbon ()



45% of electricity came from zero carbon sources

74% peak zero carbon share

Carbon intensity



124 gCO₂/kWh average



Greenest time of the month 12:30pm on 12 May

Coal




0.4% use this month

This time 5 years ago coal usage was 0.1%

61 consecutive coal free hours

Imports & exports



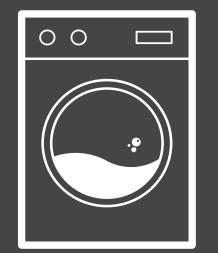
Energy in



Energy out 905

Demand





21TWh run through network (that's 21 billion washing machine cycles). Peak demand time was 6pm on 20 May.

View in real-time



To view our data in real-time, please download the ESO app for Apple or Android. Or visit carbonintensity.org.uk